Duotek Series

AIR OPERATED DOUBLE DIAPHRAGM PUMPS





Duotek

Air operated double diaphragm pumps.

The draft of the SEKO's new double diaphragm pumps, it is mainly developed around the air distribution system, the diaphragm's high technology, the pumping chambers geometry and the valves system; this in order to extend the functionality, not only for transfer but also for dosing. The result is an innovative product with next-generation solutions.

MAIN FEATURES

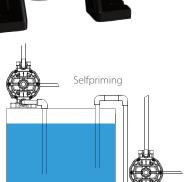
- . construction's materials: PP,PVDF, AISI 316, ALUMINIUM
- . Self-priming up to 6m
- . Unlimited dry running
- . Anti-stall pneumatic circuit, easy to maintain
- . possibility to adjust: flow-rate, head and speed
- . various installations and configurations
- . ATEX certifications for Zone 1 and 2 in all versions
- . air-discharge's cover with connections for various uses

- **DELIVERY MANIFOLD**
- **SUCTION MANIFOLD**
- ASTABLE AIR EXCHANGER
- **PUMPING CHAMBER**
- DIAPHRAGMS
- **BALL VALVE**

ASTABLE SISTEM INTERNAL PNEUMATIC EXCHANGER P18 - P50





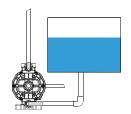


Immersed

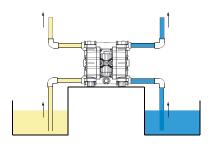
ASTABLE SYSTEM EXTERNAL PNEUMATIC EXCHANGER P65 - P100 - P160 - P250 - P500 - P700

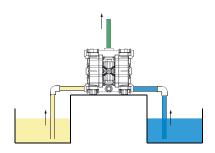






ON REQUEST: POSSIBILITY TO DOUBLE THE MANIFOLDS IN SUCTION AND IN DELIVERY





PUMPS COMPOSITION

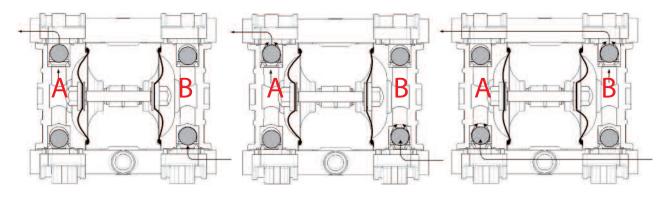
PUMP MODEL	TYPE ATEX	SERIES	PUMP BODY	AIR DIAPHRAGM	FLUID DIAPHRAGM	BALLS	BALL SEATS	O-RINGS	CONNECTIONS
AF	XO - ATEX ZONE 1 OO - ATEX ZONE 2	0018 0050 0065 0100 0160 0250 0500 0700 1000	P - POLYPROPYLENE POLYPROPYLENE +CF WITH ATEX ZONE 1 A - ALUMINUM S - SS316 M - POM POM+CF WITH ATEX ZONE 1 K - PVDF PVDF+CF WITH ATEX ZONE 1	H - Hytrel M - Santoprene D - EPDM N - NBR	T-PTFE	T - ptfe S - SS AISI 316 D - EPDM N - NBR	P - POLIPROPILENE K- PVDF S - SS AISI 316 A - ALLIMINUM Z - PE-UHMW	D - EPDM V - FPM T - PTFE N - NBR	1 - BSP THREATED 2 - FLANGED 3 - CLAMP 4 - TWIN CONNECTION 5 - NPT THREATED

OPERATING PRINCIPLE

The pneumatic distribution system sends compressed air behind one of the two diaphragms (A), which pushes the fluid towards the delivery circuit.

Simultaneously, the opposing diaphragm (B) is located, creating a vacuum in the chamber B, in the suction phase, moved from the shaft that connect the diaphragm to the other (A). In this way the product is sucked from the intake manifold, thanks to depressure created in the fluid chamber.

When the diaphragm (A), under pressure, reaches the limit of the stroke the distributor switches the two inputs, and the cycle starts again. At the same time, the balls open and close, alternating the chamber A and B, in the closed situation for suction and open delivery in the situation.

























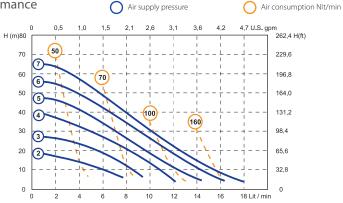
AISI 316

Connections Max flow rate Max head Max pressure

3/8" BSP 18 l/min 70 m 7 bar

Air connection Max self priming capacity Diameter of passing solids 6 mm 2,5 mm

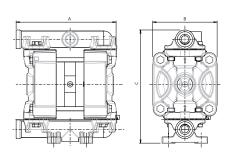
Performance



* The curves and performance values refer to pumps with submerged suction and a free delivery outlet with water at 20°C, and vary according to the construction material.

Dimensions

PVDF+CF



	PP	PVDF	POMc	AISI 316
A (mm)	145	145	145	145
B (mm)	95	95	95	95
C (mm)	160	160	160	160
Weight (kg)	2	2,5	2	3
MAX Temperature	65°	95°	95°	95°

Duotek - zone 2 ₩ II 3/3 GD c IIB T135°C

Technical data

Connections Max flow rate Max head Max pressure

1/2"BSP 50 l/min 70 m 7 bar

Air connection Max self priming capacity Diameter of passing solids

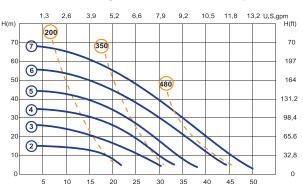
1/4" BSP 6 m 3 mm

Performance



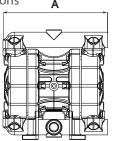
Air supply pressure

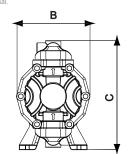




 * The curves and performance values refer to pumps with submerged suction and a free delivery outlet with water at 20°C, and vary according to the construction material.











PVDF+CF



Alu

AISI 316

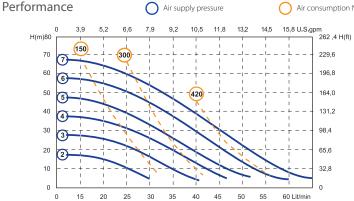
	PP	PVDF	Alu	AISI 316
A (mm)	222	222	225	225
B (mm)	156	156	156	156
C (mm)	233	233	230	230
Weight (kg)	4	4,5	5	6
MAX Temperature	65°	95°	95°	95°




Connections Max flow rate Max head Max pressure

1/2" BSP 65 l/min 70 m 7 bar

Air connection Max self priming capacity Diameter of passing solids



^{*} The curves and performance values refer to pumps with submerged suction and a free delivery outlet with water at 20°C, and vary according to the construction material.



1/2" BSP

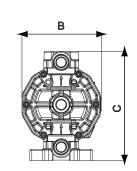


PP





Dimensions	A



	PP	PVDF	Alu	AISI 316		
A (mm)	265	265	265	250		
B (mm)	175	175	175	175		
C (mm)	245	245	245	250		
Weight (kg)	6,5	7	7	9		
MAX Temperature	65°	95°	95°	95°		
ISO-ANSI flanged connections on request						

Duotek - zone 2 € II 3/3 GD c IIB T135°C Duotek Atex - zone 1 🕞 II 2/2 GD c IIB T135°C









Technical data

Connections Max flow rate Max head Max pressure

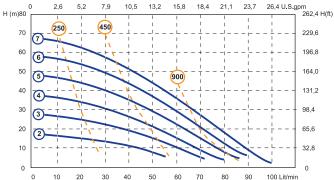
3/4" BSP 100 l/min 70 m 7 bar

Air connection Max self priming capacity Diameter of passing solids 1/2" BSP 6 m 3.5 mm

Air consumption NIt/min

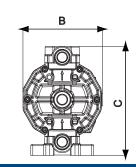
Performance





* The curves and performance values refer to pumps with submerged suction and a free delivery outlet with water at 20°C, and vary according to the construction material.

Dimensions	Α	



	PP	PVDF	Alu	AISI 316
A (mm)	265	265	265	250
B (mm)	175	175	175	175
C (mm)	245	245	245	250
Weight (kg)	6,5	7	7	9
MAX Temperature	65°	95°	95°	95°

Connections Max flow rate Max head Max pressure

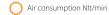
1"BSP 160 l/min 70 m 7 bar

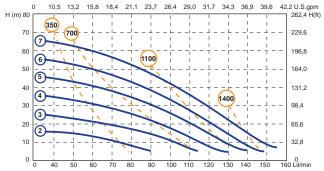
Air connection Max self priming capacity Diameter of passing solids

1/2" BSP 6 m 7,5 mm

Performance







* The curves and performance values refer to pumps with submerged suction and a free delivery outlet with water at 20 °C, and vary according to the construction material. PP PVDF Alu AISI 316 A (mm) 370 370 370 360 B (mm) 220 220 220 220 C (mm) 364 364 364 365

15

65°

16

95°

16

95°

20

95°

ISO-ANSI flanged connections on request

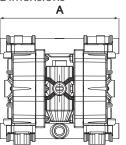
Weight (kg)

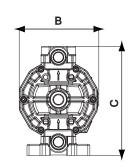
MAX Temperature

Alu

Dimensions

PVDF+CF





AISI 316

Duotek - zone 2 ₩ II 3/3 GD c IIB T135°C

Technical data

Connections Max flow rate Max head Max pressure

1 1/4" BSP 250 l/min 70 m 7 bar

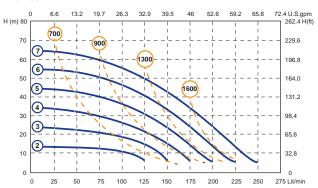
Air connection Max self priming capacity Diameter of passing solids

1/2" BSP 6 m 7,5 mm

Performance

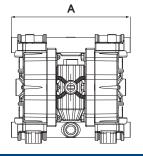


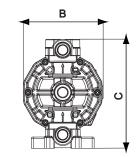




* The curves and performance values refer to pumps with submerged suction and a free delivery outlet with water at 20°C, and vary according to the construction material.

Dimensions













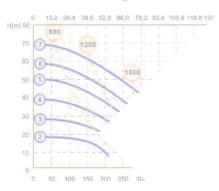
	PP	PVDF	Alu	AISI 316
A (mm)	370	370	370	360
B (mm)	220	220	220	220
C (mm)	364	364	364	365
Weight (kg)	15	16	16	20
MAX Temperature	65°	95°	95°	95°



Connections Max flow rate Max head Max pressure DN40 (1 1/2" BSP)* 400 l/min 70 m

Air connection Max self priming capacity Diameter of passing soli

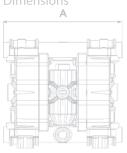


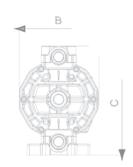


READY IN JUNE 2014









	PP	PVDF	Alu	AISI 316
rm)				
C (mm)	245		245	
Weight (kg)				
MAX Temperature				
		+		

Duotek - zone 2 € II 3/3 GD c IIB T135°C Duotek Atex - zone 1 🚱 II 2/2 GD c IIB T135°C



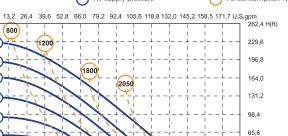
Connections Max flow rate Max head Max pressure DN40 (1 1/2" BSP)* 500 l/min 70 m 7 bar

Air connection Max self priming capacity Diameter of passing solids 3/4" BSP 6 m 8,5 mm

Air consumption NIt/min

Performance





Alu

AISI 316

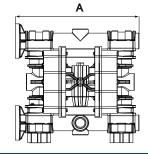
H(m) 80

1200 1800 40 30 20 10 32,8 0 50 100 150 200 250 300 350 400 450 500 550 600 650 Lit/min

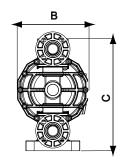
* The curves and performance values refer to pumps with submerged suction and a free delivery outlet with water at 20°C, and vary according to the construction material.

(*) Threaded connections on request

Dimensions



Alu



A (mm)	595	595	595	582
B (mm)	340	340	340	345
C (mm)	565	565	245	570
Weight (kg)	30	30	35	58
MAX Temperature	65°	95°	95°	95°

PVDF



Connections Max flow rate Max head Max pressure

DN50 (2" BSP)* 680 l/min 70 m

7 bar

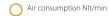
Air connection Max self priming capacity Diameter of passing solids

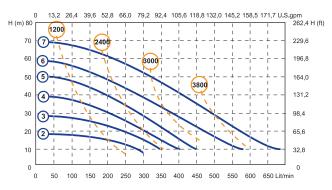
3/4" BSP 6 m 8,5 mm

Performance



Air supply pressure

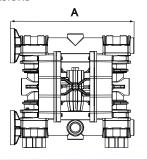


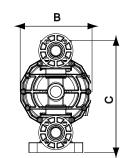


^{*} The curves and performance values refer to pumps with submerged suction and a free delivery outlet with water at 20°C, and vary according to the construction material.



Dimensions





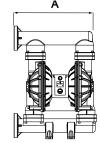
	PP	PVDF	Alu	AISI 316			
A (mm)	595	595	595	582			
B (mm)	340	340	340	345			
C (mm)	572	572	572	570			
Weight (kg)	31	36	36	60			
MAX Temperature	65°	95°	95°	95°			
(*) Threaded connections on request							

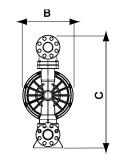
Duotek - zone 2 ₩ II 3/3 GD c IIB T135°C Duotek Atex - zone 1 ₩ II 2/2 GD c IIB T135°C





Dimensions





Technical data

Connections Max flow rate Max head Max pressure

DN80 (3" BSP)* 1000 l/min 70 m 7 bar

Air connection Max self priming capacity Diameter of passing solids

3/4" BSP 6 m 10 mm

Perf

formand	ce			0	Air supp	ly press	ure			Air consumption Nlt/min
0 H (m)80	26	52	79	105	132	158	184	211	237	264 U.S.gpm 262,4 H(ft)
70 7	1600		2500	_ ‡			- 			- 1 229,6
60	1		1/	- +			- 		·	- 196,8
50 (5) \ - \			F =		3900	- 		 	- 164,0
40 (4		1_1		_ 4	_1_					- 131,2
30 (3		- 1/	_	_ 1,7		1/1	+-			98,4
20 (2)		-	-				\		65,6
10 -	+-		\-		- 1 - 1					32,8
ه ا	- 1	1	- 1	1	1	I	7			0
0	100	200	300	400	500	600	700	800	900	1000 Lit/min

* The curves and performance values refer to pumps with submerged suction and a free delivery outlet with water at 20°C, and vary according to the construction material.

	PP	Alu	AISI 316
A (mm)	595	595	582
B (mm)	340	340	345
C (mm)	572	572	570
Weight (kg)	31	36	60
MAX Temperature	65°	95°	95°

Accessories

AIR REGULATION KIT







PRESSURE SWITCH CYCLE COUNTER



FLANGE CONNECTION KIT











